
## Fire and smoke tight sliding door High quality for demanding architecture








# 1. Fully glued flush elements





El<sub>2</sub>30

T30

El,90

RS

Sm

ΜZ

Fully glued flush elements for a solid door panel with high overall appearance

# 2. High quality overall appearance





RS

#### Surface finishes:


- Pearlgrain surface
- >Zink coated steel, 0,75 mm
- Stainless steel V2A 240

#### **Colours:**

- Optionally RAL to choose
- ➢in 7 preferrd colours

## 3. Perlgrain Surface





- Resistant to mechanical damage during operation and fitting
- Especially suited for use in warehouses
- Optionally in RAL to choose

# 4. Time-saving installation





RS

- High-quality overall appearance with the patented groove/spring element connection for easy assembly
- Time-saving installation without visible screw
- Element width 72 mm in T30/El<sub>2</sub> 30 and T90/El<sub>2</sub> 90

### 5. Wicket door without treshold rail





Wicket door without threshold rail in pearlgrain finish also for smoke tight sliding doors



### 6. Precise door leaf guide with patented





- Precise door leaf guide with patented track and 3- dimensional adjustment
- Optimal force balance
- easy actuation is ensured, thanks to a suspension with ball-bearing.