

SHOP DOOR SHOPROLLER SR

Optionally with RC2 and RC3 burglar protection, certified according to DIN EN 1627 and DIN / TS 18194







4

Good reasons to try Hörmann shop doors.



12

Application areas.



16

Versions. Equipment. Details.

Brand quality made in Germany



The family-owned company Hörmann offers all important construction components for building and renovating projects from a single source. We manufacture in highly specialised factories using state-of-the-art production technologies. Our employees work intensively on new products, continual further developments and improvements to details. The results are patents and unique products on the market.







WE THINK AND ACT GREEN. As a family business, we are very conscious of our responsibility to future generations and will offer all products for construction projects as CO_2 -neutral versions upon customer request. In this way, customers have the option to offset remaining emissions and make a contribution to climate protection when purchasing our products. The Hörmann sustainability strategy aims to reduce and avoid emissions. We cover 100% of our electrical power needs at all European production sites* with genuine green electricity from renewable sources. We also apply many other measures to reduce our consumption and save more than 75000 tonnes of CO_2 each year. We work with ClimatePartner to offset the remaining emissions by supporting certified climate protection projects.

^{*} Except for Maviflex in France



You can find further information at www.hoermann.com/sustainability





Sustainable planning for trend-setting construction

Experienced specialists within our customer-oriented sales organisation accompany you from the planning stage, through technical clarification up to the final building inspection. Complete working documentation, such as technical manuals, is not only available in printed form, but is also always accessible and up-to-date at www.hoermann.com





SUSTAINABILITY DOCUMENTED. Hörmann has already received confirmation of sustainability through an Environmental Product Declaration (EPD) in accordance with ISO 14025 from the Institut für Fenstertechnik (ift – Institute of window technology) in Rosenheim, Germany. This EPD was created based on EN ISO 14025:2011 and EN 15804:2012. In addition, the general guidelines for the preparation of type III Environmental Product Declaration apply. The declaration is based on the PCR document "Doors" PCRTT-1.1:2011.





We are a member of the professional association for digital building products in the Federal Association of Building Systems e.V.

PRODUCT PORTAL FOR ARCHITECTS AND PLANNERS. Clearly structured navigation via symbols and filters, as well as a search function, provide faster access to texts for invitations to tender and more than 9000 drawings (in DWG and PDF format) of over 850 Hörmann products. In addition, BIM data can be provided for many products for the Building Information Modelling process, enabling efficient planning, drafting, construction and management of buildings. Product descriptions, documents, photos and videos provide additional information on many products.



Elegant, compact and easy to fit

The elegant shop door with curtain, side guide and bottom profile made of anodised aluminium E6 / C0 fits unobtrusively into the fitting environment thanks to its high-quality design. In addition, the surface is resistant to fingerprints and cleaning agents.

Our modern production ensures consistently high quality even for large quantities.







compact Design. The ShopRoller SR was designed to be particularly compact to meet the requirements of stationary retailers. Depending on the available space and building structure, the shop door can be fitted both in front, behind, and in the opening. The tubular drive in the barrel does not require any additional fitting space. The support brackets and the only 110 mm wide side guides close flush at the sides.


→ For further information, see from page 18.




SHORT FITTING TIMES. All components are supplied ready to install so that no adjustments or drill holes have to be performed on site. The fixing points are prepared at the factory and the fitting accessories for the respective building structure are supplied as standard. This is how the ShopRoller SR can be fitted easily and without errors in the shortest amount of time. This reduces fitting times and costs.

Tested and certified security

The ShopRoller SR offers 24/7 security for businesses or retail spaces within shopping centres, stadiums, or restaurants. The tested RC2/RC3 burglar protection is also recommended by police information centres.







Tested and certified On the barrel side and opposite barrel side



Tested and certified On the barrel side and opposite barrel side

BREAK-IN RESISTANCE EQUIPMENT. For particularly high security requirements, the ShopRoller SR is optionally available in the curtain variants tested and certified according to DIN EN 1627 and DIN/TS 18194 with resistance classes RC2 or RC3.

→ For further information, see from page 22.




COST SAVINGS. Business contents insurance protects the inventory against risks such as burglary or vandalism. With our certified break-in resistance equipment, premiums can potentially be reduced. Please consult your insurance company for further information.

SHOPPING CENTRES. The ShopRoller SR blends in harmoniously with shop windows. The optional version as a self-supporting construction allows flush fitting to a glass/aluminium facade. This way, you can design all business entrances in a high-quality and uniform manner.



RIGHT. Curtain SR65-R with 60×44 mm rectangular perforation as self-supporting construction

BOTTOM. Curtain SR65-R with 60×44 mm square perforation







SUPERMARKETS. Bakeries as well as lottery stores and newspaper shops in the entrance area often have different opening hours than the main store. The ShopRoller SR closes the desired areas elegantly and securely. With opening widths up to 7000 mm and opening heights up to 4500 mm, the ShopRoller SR is ideally suited for large openings.

BANKS. Separating the counter area from the self-service area outside opening hours requires specially secured doors. The break-in-resistant version of the ShopRoller SR in resistance classes RC2 or RC3 offers reliable protection against break-ins or vandalism.





TOP. Curtain SR65-7 with 7 mm round perforation

LEFT. Curtain SR65-R23 with 60 \times 44 mm square perforation (2 of 3 perforations) and RC2 security features

HOSPITALITY. Food courts in shopping centres, but also snack bars in stadiums, event arenas and canteens are not open 24 hours a day. With opening widths from 960 mm and opening heights from 800 mm, the ShopRoller SR is ideal for small openings such as order counters and food counters. The anodised surface finish also has excellent stain-resistant properties.

Curtain versions

According to your requirements

The ShopRoller SR is available in 4 different curtain variants. The side guides, bottom profile and curtains are made from sturdy extruded aluminium as standard. The anodised surface finish E6 / C0 is very elegant and integrates subtly into the fitting environment. Furthermore, it is particularly resistant to fingerprints and soiling can be easily removed.

Curtain SR65-R 1

with 60×44 mm square perforation

Curtain SR65-R23 2

with 60×44 mm square perforation (2 of 3 perforations)

Curtain SR65-7 3

with 7 mm round perforation

Curtain SR65-V 4


as a closed profile


Fitting dimensions

1st profile 72 mm Each additional profile 65 mm

Material surface

Extruded anodised aluminium E6 / C0









We also supply the curtains with square or round perforations in combination with closed profiles as a floor section. For further information, see page 20.

Curtain	SR65-R	SR65-R23	SR65-7	SR65-V
Ventilation cross-section	Approx. 54%	Approx. 36%	Approx. 19%	0 %
Curtain weight (approx. kg/m²)	4,1	4,7	5,3	6,0
Optional break-in resistance equipment		RC2	RC2	RC2 RC3





Break-in-resistant curtain variants



Tested and certified

On the barrel side and opposite barrel side



Tested and certified

On the barrel side and opposite barrel side

The ShopRoller SR is optionally available in resistance classes RC2 or RC3 tested and certified according to DIN EN 1627 and DIN/TS 18194.

The curtains SR65-R23, SR65-7 and SR65-V are available in resistance class RC2. The closed SR65-V curtain is additionally available in resistance class RC3.

→ The size ranges can be found from page 22.

Construction


Well thought-out to the smallest detail



Tested and certified

The ShopRoller SR complies with EN 13241 / BS EN 13241 with regard to all security and performance characteristics.














Narrow construction

The 110 mm wide aluminium side guides are flush with the sides of the barrel support brackets 1. The tubular drive is integrated in the barrel for a space-saving design. No additional sideroom is required. Depending on the version, curtain size or fitting situation, the depth of the side guides is 42 mm 2 or 100 mm 3. For a harmonious look inside the building, all versions and curtain sizes are also available with side guides with a depth of 100 mm. In addition, cables, e.g. for the operator or for control elements, can be routed very easily and inconspicuously in the profile chamber 4 of the side guide.

Robust bottom profile

For safe operation of the ShopRoller SR, the bottom profile is optimally matched to the size of the construction. In the standard version and in the RC2 version up to 4000 mm door width, the depth of the bottom profile is 20 mm ².


For wider RC2 doors and for the RC3 version, the reinforced, 55 mm deep bottom profile with the 100 mm deep side guide is used 3. This combination can be ordered upon customer request for all curtain versions.

Flexible fitting

The ShopRoller SR can be quickly and easily fitted in, in front of or behind the opening via fixing points prepared at the factory. For non-load-bearing walls, for example a glass / aluminium facade, we recommend the self-supporting construction FTK for fitting to the floor 5 and ceiling 6 with only three fixing points per side. This helps you save valuable fitting time.

Safety equipment

A standard catch safety device prevents uncontrolled unwinding of the curtain. In addition, all curtrains are equipped with a reliable pull-out protection 7. The curtains are very difficult to push out of the side guides in the event of vandalism.







Equipment

For greater convenience and safety

Simple operation

The tubular drive is operated via the standard ESU/ESA 30 11 key switch in press-and-hold operation. The surface-mounted key switch can be fitted directly to the side guide and the cables can be routed very easily and invisibly in the profile chamber.

Key switch STAP / STUP 50 (optional) 2

With a second key switch, the ShopRoller SR can be conveniently operated from inside and outside. The key switch is available as a surface-mounted version (STAP 50) or recessed version (STUP 50).

Emergency operation

In the event of a power failure, the ShopRoller SR can simply be closed or opened with a sunblind pole from the barrel side. The sunblind pole is available in lengths of 1000 mm, 1400 mm or 1800 mm. A lockable emergency operation with crank handle for the opposite barrel side is also optionally available (depending on the size and curtain). Alternatively, the ShopRoller SR is available with a UPS that allows one-time opening or closing within four hours.

Bottom profile rubber (optional)

The bottom profile touches the floor virtually silently on flush floors inside. For uneven floors, we recommend the optionally available bottom profile 4. Please note that this increases the required headroom by 30 mm.

Closed floor section (optional)


The curtains with square or round perforations can be combined with closed profiles as floor sections 5.

Displays directly behind the entrance are thus protected from splash water from cleaning machines, for example.

Depending on further equipment, the floor section is available up to a height of 1440 mm.













Shootbolt (optional)

This mechanical lock is attached to the bottom profile on the barrel side. The bolt can be secured against unauthorised opening with a dedicated U-lock. The bolt is either pushed into the side guide FS110 \times 100 6 or, in the case of the guide rail FS110 \times 42, into a closing angle (not shown).

Lockable bottom profile ABP1 / ABP2 (optional)

To secure the ShopRoller SR against unauthorised opening, the bottom profile can be equipped with a lockable black star handle 7 on one side (equipment ABP1) or on both sides with a silver recessed lever handle and black star handle (equipment ABP2). If the black star handle is arranged on the opposite barrel side, the passage height is reduced by 150 mm. With RC equipment, the lockable bottom profile ABP1 is included in the scope of delivery as standard. Here, the black star handle is always arranged

Curtain cover (optional)

The curtain cover [9] (PVSR) provides optimum protection against soiling and closes off the building structure.

Fascia panel (optional)

When fitting the ShopRoller in, in front of or behind the opening, the fascia panel (SBSR) serves as a screen when the barrel and curtain are visible in the opening.

Both components are made of galvanised steel and can be customized on site with foil coating or paint to match the customer's corporate design.

Note:

Break-in-resistant locks are available at a surcharge. The lockable bottom profiles do not affect the fitting space at the sides. The shootbolt can be fitted on the barrel side, either on the left, right or both sides. Further information can be found starting on page 23.



on the opposite attack side.



HORMANN 8



Technical manual PVSR (curtain cover):

- Required headroom 450 mm
- Fitting depth 450 mm
- · No additional sideroom required
- Up to door widths of 6000 mm

SBSR (fascia panel):

- Height of SBSR 420 mm
- Losses in passage height BP55 at 150 mm
- Star handle on opposite barrel side at 150 mm
- Up to door widths of 6000 mm

Note:

No retrofitting possible for ShopRoller before launch Not for FTK

Detailed security features

Resistance classes RC2 and RC3 acc. to DIN EN 1627 and DIN/TS 18194

Reinforced profile ends

Steel connections 1 at the profile ends effectively prevent the ShopRoller SR from being forced open by crowbar or screwdriver. The RC3 security features always feature the deeper side guide FS110 × 100 and the reinforced 55 mm bottom profile.

Secure on all sides

If the attack side of the ShopRoller SR is on the barrel side, a lintel tube is fitted on the barrel side of the RC3 security features to prevent manipulation 2.

Lockable bottom profile

The lockable bottom profile is equipped with a certified security locking cylinder according to EN 1303-2005 as standard for RC2 and RC3 equipment 3. If integrated into a master key system, only certified locking cylinders according to EN 1303-2005 with locking security class 4 and attack resistance class 2 may be used on site (see page 23).

Drill-proofing

An additional drill-proofing, not visible from the outside, prevents manipulation of the locking mechanism 4.

→ The size ranges can be found from page 24.



Tested and certified

On the barrel side and opposite barrel side



Tested and certified On the barrel side and opposite barrel side



Attack side barrel side



Attack side opposite barrel side









Technical data

Standard construction and self-supporting construction

Ordering sizes

Minimum ordering width 960 mm

Maximum ordering width 7000 mm

Minimum ordering height 800 mm

Maximum ordering height 4500 mm

Operator performance characteristics

Cycles per day 3
Cycles per hour 2

Voltage / fuse protection 230 V / 16 A
Frequency 50 Hz
Protection category IP 44
Mains plug Safety plug
Type F (CEE 7/7)
Temperature range -10°C to +40°C

Key switch for operation in press-and-hold operation

Protection category IP 54

Connecting socket

Protection category IP 65

Requirements on the building structure

Concrete:

Strength class C 20/25, thickness 140 mm, standard EN 206-1

Screed (for self-supporting construction FTK): Strength class C 20, thickness 120 mm DIN EN 13813

Steel:

Strength class S235-JRG2, thickness 5 mm, standard EN 10027-1

Brickwork:

Stone strength class 12/mortar group II, thickness 240 mm, standard DIN 1053-1

Timber:

Softwood C24 / quality class II, thickness 120 mm, standard DIN 1052 (EC5)

Fitting information:

All components are prepared ready for fitting. When fitting door sizes over 6000×3000 mm to brickwork and timber, the support brackets are fastened using push-through threaded rods. For dimensioning the building structure, you can easily and conveniently request an approval drawing with a true-to-scale representation of the door system and details of the forces at the fixing points from your Hörmann sales partner.

Profile cylinder for lockable bottom profile ABP1 / ABP2

Door types

Standard version RC2 version¹⁾ RC3 version¹⁾

ABP1, BP 20 mm half cylinder2)

L = 35 + 10

ABP1, BP 55 mm half cylinder2)

L = 35 + 10

ABP2, BP 20 mm double cylinder

L = 30 + 35

ABP2, BP 55 mm double cylinder

L = 30 + 50

Half cylinder

A 10

Double cylinder



L = PC length

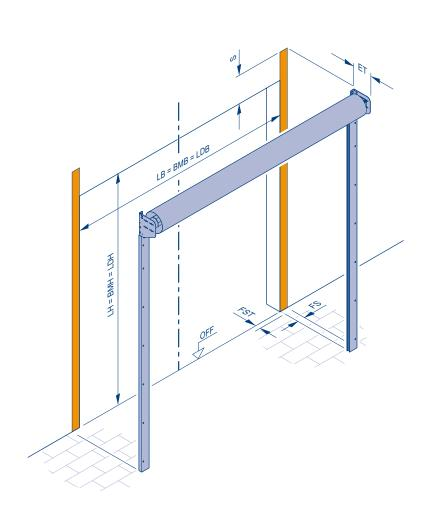
- Security locking cylinder according to DIN 8252:2006:12, class 21-, 31-, 71-BZ or according to DIN 18252:2018-05 locking security 4, attack resistance C
- 2) A configuration of the star handle is only possible on the opposite attack side.

Note:

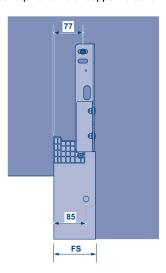
All dimensions in this document are minimum dimensions and guide values.

For use of the ShopRoller SR indoors and in protected outdoor areas. Does not work if covered in ice or snow.

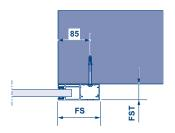
Fitting behind or in front of the opening



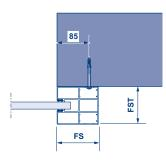
Space requirements of support bracket



Space requirements of side guide FS110 \times 42



Space requirements of side guide FS110 $\times\,100$



Notes:

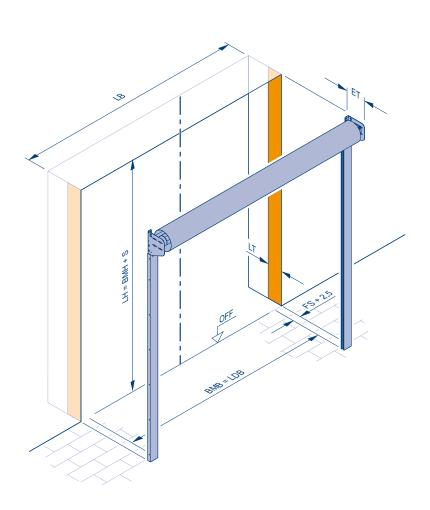
When positioning the barrel above suspended ceilings or other obstacles, there must be a clearance with a width of BMB + 120 mm and a depth of at least 100 mm for trouble-free operation in the lintel area.

Side guide		FS110 × 42	FS110 × 100
	FS	110 mm	110 mm
	FST	42 mm	100 mm
Standard version	BMB	960 – 6000 mm	6001 – 7000 mm
	вмн	800 – 3000 mm	3001 – 4500 mm
RC2 version	ВМВ	960 – 4000 mm	4001 – 7000 mm
	вмн	800 – 3000 mm	3001 – 4500 mm
RC3 version	BMB		960 – 5000 mm
	вмн		800 – 4500 mm
Bottom profile		BP20	BP55
Standard version	ВМВ	960 – 7000 mm	On customer request
RC2 version	ВМВ	960 – 4000 mm	4001 – 7000 mm or on customer request
RC3 version	ВМВ		960 – 5000 mm

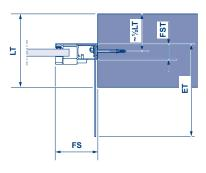
BMB = Ordering size width BMH = Ordering size height Sideroom for side guide Depth of side guide FST = LB Clear width LH Clear height LDB = Clear passage width LDH = Clear passage height ET = Fitting depth LT = Depth of reveal

OFF = Finished floor level (FFL)

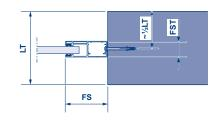
Standard construction, fitting in the opening



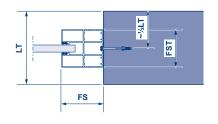
Space requirements of support bracket



Space requirements of side guide FS110 \times 42

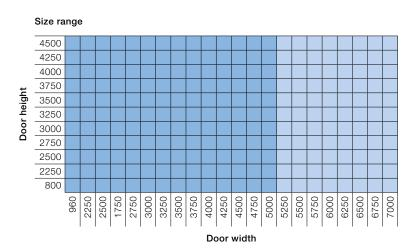


Space requirements of side guide FS110 x 100



Note:

When positioning the barrel above suspended ceilings or other obstacles, there must be a clearance with a width of BMB + 120 mm and a depth of at least 100 mm for trouble-free operation in the lintel area.



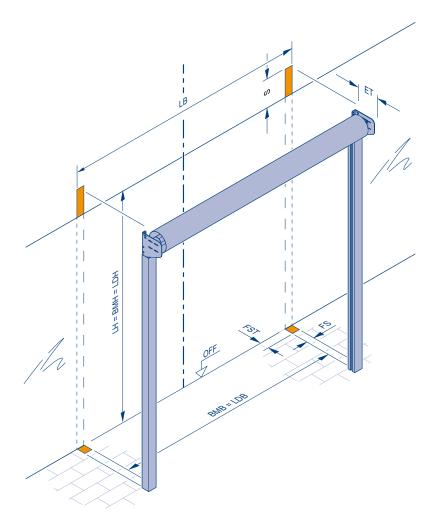
All curtains in standard or RC2 version Curtain SR65-V in RC3 version



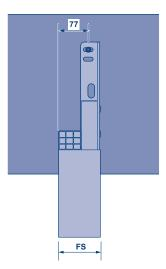
Required headroom and fitting depth

ВМН	S	ET	
4500 mm	406 mm	346 mm	
4250 mm	398 mm	330 mm	
4000 mm	395 mm	324 mm	
3750 mm	395 mm	324 mm	
3500 mm	389 mm	320 mm	
3250 mm	382 mm	320 mm	
3000 mm	382 mm	320 mm	
2750 mm	378 mm	320 mm	
2500 mm	368 mm	320 mm	
2250 mm	366 mm	320 mm	
≤ 1500 mm	355 mm	320 mm	

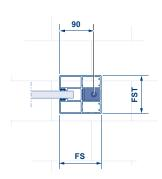
Fitting of the support bracket to the lintel, self-supporting construction FTK



Space requirements of support bracket on lintel



Space requirements of side guide $FS110 \times 100$ on floor



Note:

When positioning the barrel above suspended ceilings or other obstacles, there must be a clearance with a width of BMB + 120 mm and a depth of at least 100 mm for trouble-free operation in the lintel area. It is not possible to fasten the side guide to a non-load-bearing wall. Not suitable for exterior use due to wind load class restrictions. Cannot be combined with RC versions.

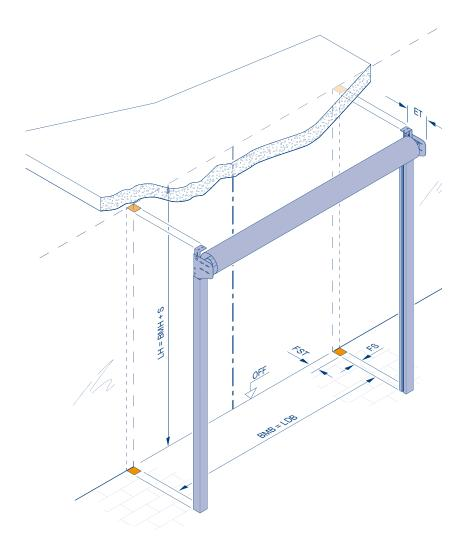
Side guide		FS110 × 100
	FS	110 mm
	FST	100 mm
Self-supporting	вмв	960 – 7000 mm
construction FTK	вмн	800 – 4500 mm

Required	headroom	and	fitting	depth

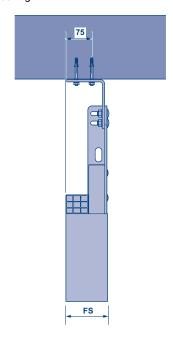
ВМН	S	ET
4500 mm	406 mm	346 mm
4250 mm	398 mm	330 mm
4000 mm	395 mm	324 mm
3750 mm	395 mm	324 mm
3500 mm	389 mm	320 mm
3250 mm	382 mm	320 mm
3000 mm	382 mm	320 mm
2750 mm	378 mm	320 mm
2500 mm	368 mm	320 mm
2250 mm	366 mm	320 mm
≤ 1500 mm	355 mm	320 mm

BMB = Ordering size width Ordering size height Sideroom for side guide Depth of side guide FST Clear width LB LH Clear height LDB = Clear passage width Clear passage height LDH = ΕT Fitting depth = Required headroom OFF = Finished floor level (FFL)

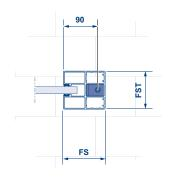
Fitting the support bracket to the ceiling, self-supporting construction FTK



Space requirements of support bracket on ceiling

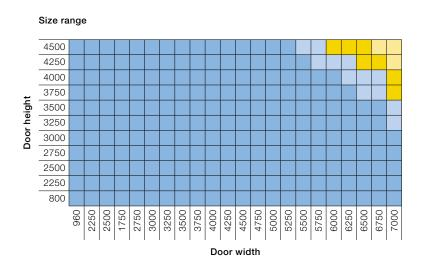


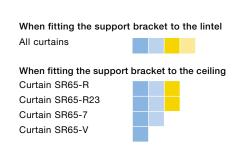
Space requirements of side guide FS110 × 100 on floor



Note:

When positioning the barrel above suspended ceilings or other obstacles, there must be a clearance with a width of BMB + 120 mm and a depth of at least 100 mm for trouble-free operation in the lintel area. It is not possible to fasten the side guide to a non-load-bearing wall. Fitting on timber is not possible. Not suitable for exterior use due to wind load class restrictions. Cannot be combined with RC versions.





Everything from a single source for commercial construction and shopping centres

Our large product range offers the right solution for any requirement. All products are optimally adjusted to work together, ensuring high functional safety. This makes us a strong, future-oriented partner for commercial construction projects and shopping centres.

INDUSTRIAL DOORS. LOADING TECHNOLOGY. SLIDING DOORS. CONSTRUCTION PROJECT DOORS. PERIMETER PROTECTION SYSTEMS.



Some of the products shown are equipped with special equipment and do not always correspond to the standard versions. The surface finishes and colours shown are subject to the limitations of the printing process and cannot be regarded as binding. All rights reserved. No part may be reproduced without our prior permission. Subject to changes.

